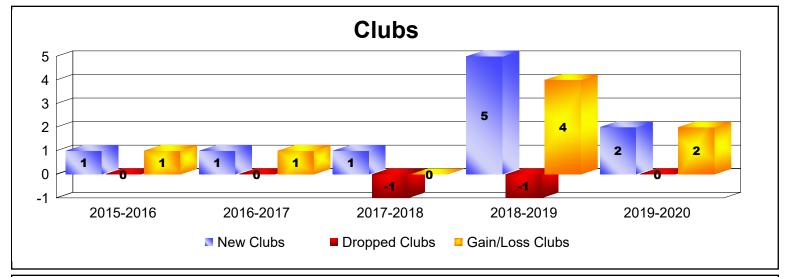
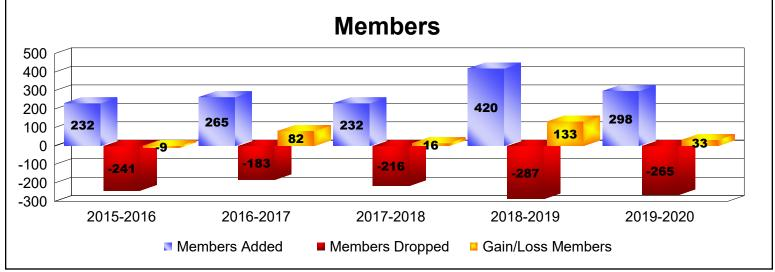
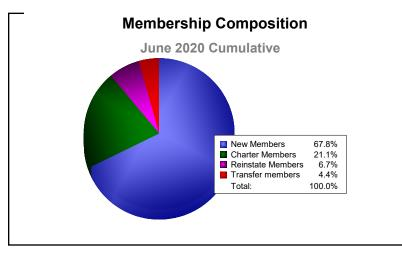
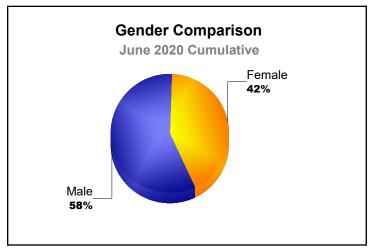
District D 1 As of June 2020 Cumulative

Year	New Clubs	Dropped Clubs	Gain/ Loss Clubs	New Members	Charter Members	Reinstate Members	Transfer Members	Total Member Added	Total Members Dropped	Gain/ Loss Members
2015-2016	1	0	1	172	45	14	1	232	-241	-9
2016-2017	1	0	1	226	23	5	11	265	-183	82
2017-2018	1	-1	0	181	33	5	13	232	-216	16
2018-2019	5	-1	4	230	148	21	21	420	-287	133
2019-2020	2	0	2	202	63	20	13	298	-265	33
Average	2	0	2	202	62	13	12	289	-238	51









MBR0065 Page 1 of 1 7/7/2020 3:39:35AM